


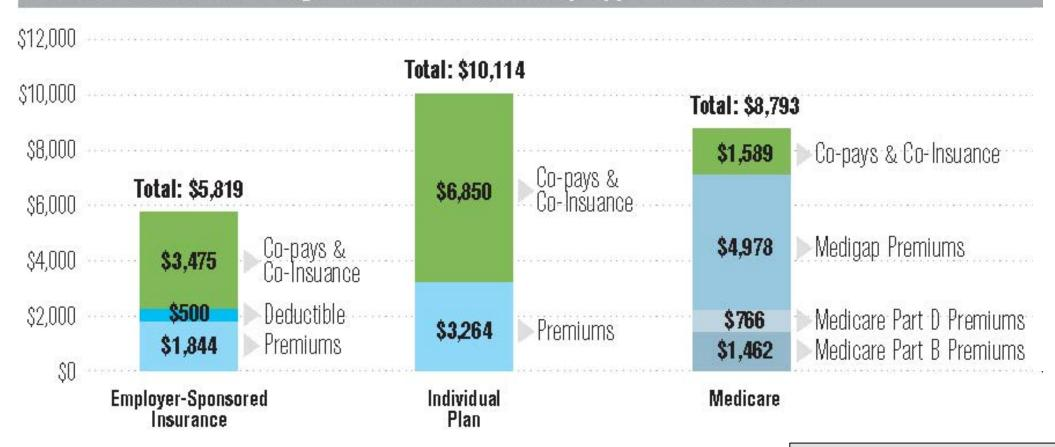
# The Costs of Cancer Data Slides

www.acscan.org/CostsOfCancer





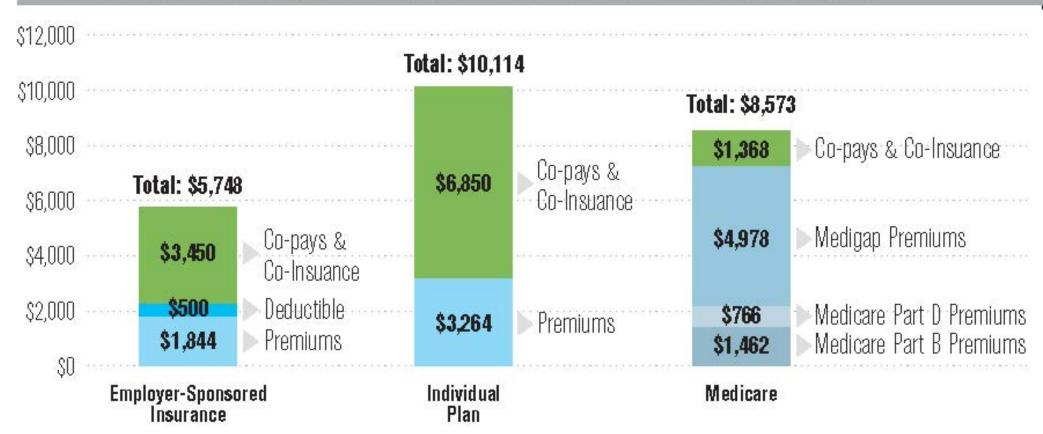
#### Patient Costs for Stage I Breast Cancer by Type of Insurance



Note that in the Medicare scenario, the Medigap plan pays the patient's Medicare Part B deductible. Source: Avalere Health, LCC data analysis of 2016 plan year data.



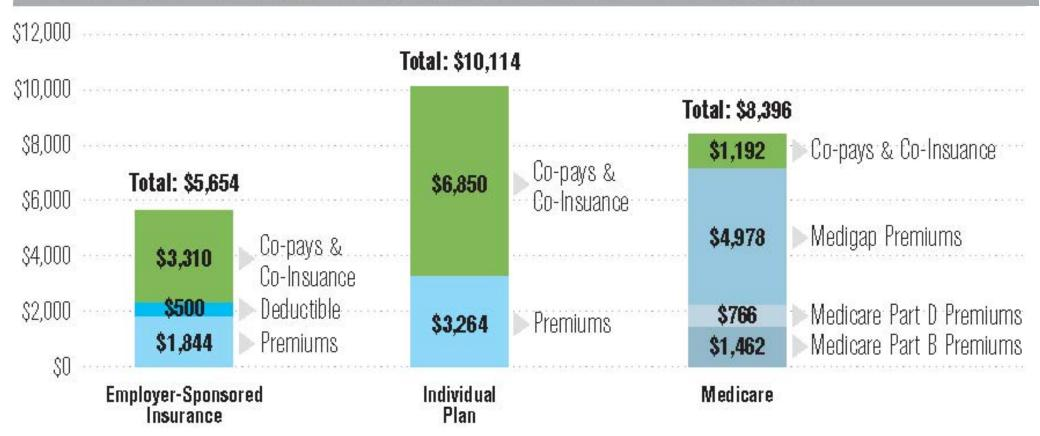
#### Patient Costs for Stage II Colorectal Cancer By Type of Insurance



Note that in the Medicare scenario, the Medigap plan pays the patient's Medicare Part B deductible. Source: Avalere Health, LCC data analysis of 2016 plan year data.



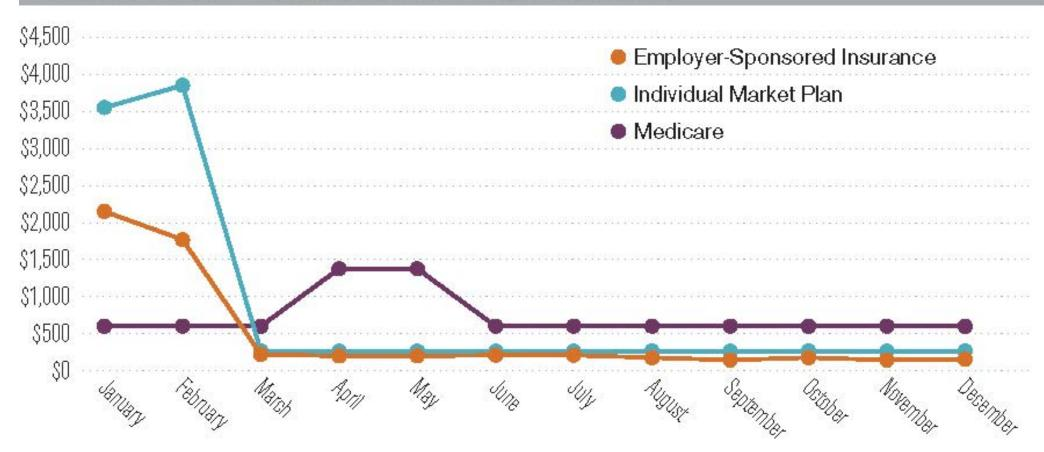
#### Patient Costs for Stage IV Lung Cancer By Type of Insurance



Note that in the Medicare scenario, the Medigap plan pays the patient's Medicare Part B deductible. Source: Avalere Health, LCC data analysis of 2016 plan year data.



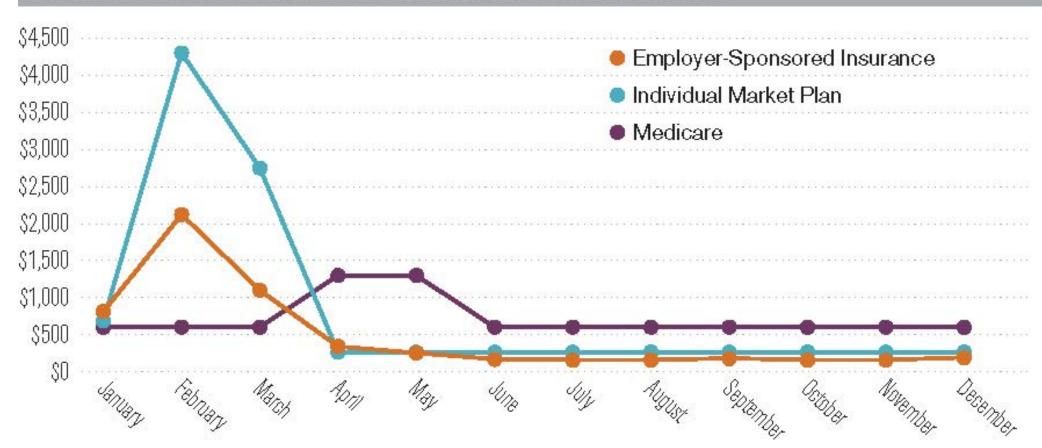
#### Patient Costs for Stage I Breast Cancer by Month



Note that each patient received their mammogram in January. Source: Avalere Health, LCC data analysis of 2016 plan year data.



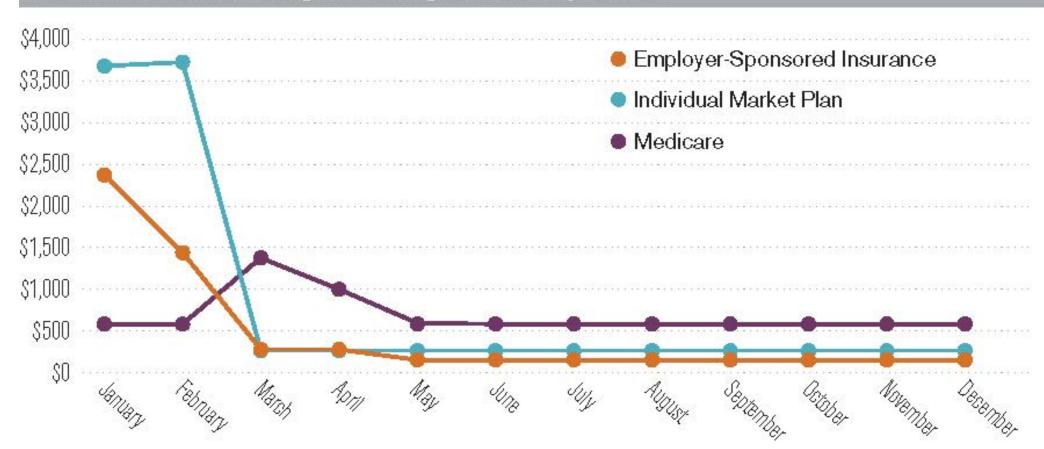
#### Patient Costs for Stage II Colorectal Cancer by Month



Note that each patient received their screening in January. Source: Avalere Health, LCC data analysis of 2016 plan year data.



#### Patient Costs for Stage IV Lung Cancer by Month



Note that each patient received their lung cancer screening in January. Source: Avalere Health, LCC data analysis of 2016 plan year data.



### **\$** Mental health services

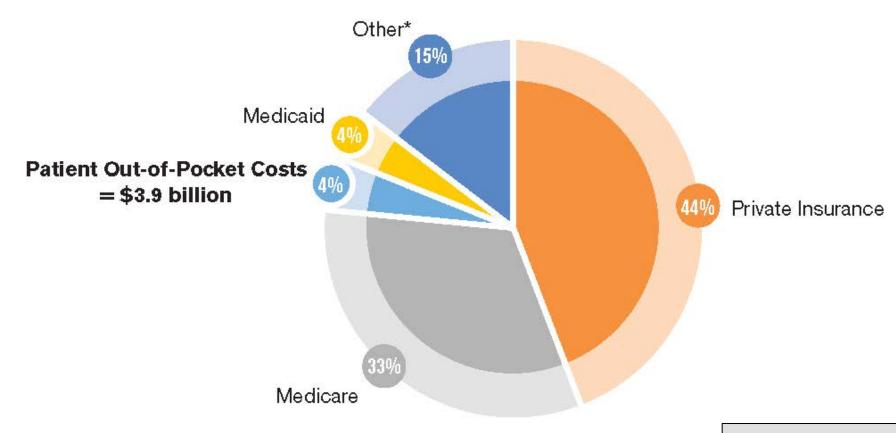
Wigs and other cosmetic items to address side effects Lodging near treatment



The Indirect Costs of Cancer



#### **Total U.S. Expenditures for Cancer by Source of Payment – 2014**

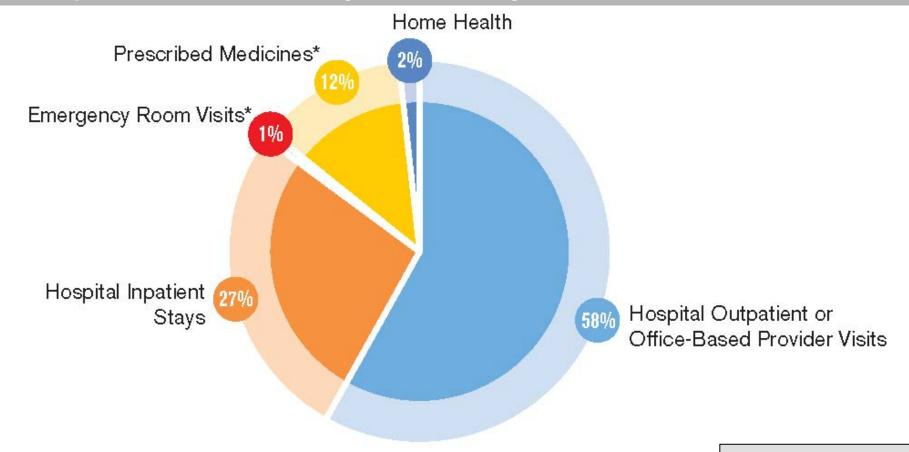


<sup>\*</sup>The relative standard error for this category was greater than 30 percent.

Source: Agency for Health Care Research and Quality. Total Expenses and Percent Distribution for Selected Conditions by Source of Payment: United States, 2014. Medical Expenditure Panel Survey Household Component Data. Generated interactively. (December 13, 2016). See report and methodology at <a href="https://www.acscan.org/costsofcancer">www.acscan.org/costsofcancer</a>



#### **Total U.S. Expenditures for Cancer by Source of Payment – 2014**



<sup>\*</sup>The relative standard error for this category was greater than 30 percent.

Source: Agency for Health Care Research and Quality. Total Expenses and Percent Distribution for Selected Conditions by Type of Service: United States, 2014. Medical Expenditure Panel Survey Household Component Data. Generated interactively. (December 13, 2016). See report and methodology at

See report and methodology at

www.acscan.org/costsofcancer